

Modular Cooking Range Line thermaline 80 - 500 mm Electric Warming Cabinet with 1 door, GN conform, 1 Side (H2) - H=550

| ITEM # |
|---------|
| MODEL # |
| NAME # |
| SIS # |
| AIA # |



588313 (MA4GDAEOAO)

Electric Warming Cabinet, with 1 door, one-side operated, GN - H2

Short Form Specification

Item No.

500 mm wide warming cabinet with 1 door. Internal frame for heavy duty sturdiness in stainless steel. Flat surface construction, easily cleanable. Temperature in the cabinet can be set through thermostat, up to a maximum of 110 °C. Cabinet storage space accepts GN 1/1 containers.

IPX5 water resistant certification.

Configuration: One-side operated freestanding base, hygienic class H2.

Main Features

- All major components may be easily accessed from the front.
- THERMODUL connection system creates a seamless work top when units are connected to each other thus avoiding soil penetrating vital components and facilitating the removal of units in case of replacement or service.
- Unit constructed according to DIN 18860_2 with 70 mm recessed plinth.
- Temperature in the cupboard can be set through a thermostat to suit different requirements. The maximum temperature is 110° C.
- Unit can be installed below modular top appliances, designed to keep plates warm.

Construction

- IPX5 water resistance certification.
- 2 mm top in 1.4301 (AISI 304).
- Flat surface construction with minimal hidden areas to easily clean all surfaces
- Storage space in the base of the appliance accepts GN1/1 containers.
- Internal frame for heavy duty sturdiness in stainless steel.

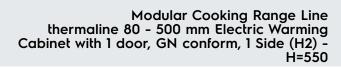
Optional Accessories

h=800

| Stainless steel side panel, 800x800mm, freestanding | PNC 912508 | ч |
|---|------------|---|
| Stainless steel front kicking strip, 500mm width | PNC 912595 | |
| Stainless steel side kicking strips left and right, freestanding, 800mm width | PNC 912619 | |
| Stainless steel side kicking strips left and right, against the wall, 800mm width | PNC 912622 | |
| Stainless steel side kicking strips left and right, back-to-back, 1610mm width | PNC 912625 | |
| Stainless steel plinth, against wall, 500mm width | PNC 912803 | |
| Stainless steel plinth, freestanding, 500mm width | PNC 912822 | |
| Stainless steel panel, 800x800mm, against wall, left side | PNC 913094 | |
| Stainless steel panel, 800x800mm, flush-fitting, against wall, right side | PNC 913098 | |
| Back panel, 500x550mm, for bases one-side operated | PNC 913179 | |
| Stainless steel side panel, left, h=800 | PNC 913216 | |
| Stainless steel side panel, right, | PNC 913217 | |

APPROVAL:



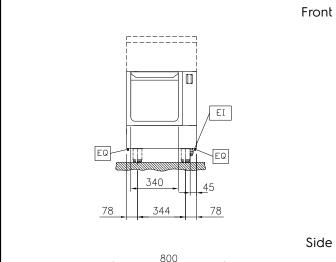


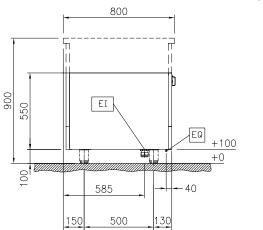


| Perforated shelf for warming cabinets and cupboard bases (one-side operated TL80-85-90 and two-side operated for TL80) | PNC 913233 | |
|---|--------------------------|--|
| Energy optimizer kit 14A - factory fitted Side reinforced panel only in combination with side shelf, for freestanding units | PNC 913244 PNC 913257 | |
| Side reinforced panel only in combination with side shelf for against the wall installations, left | PNC 913264 | |
| Side reinforced panel only in combination with side shelf, for against the wall installations, right | PNC 913266 | |
| Side reinforced panel only in combination with side shelf, for back- to-back installations, left | PNC 913273 | |
| Side reinforced panel only in combination with side shelf, for back- to-back installation, right | PNC 913274 | |
| Shelf fixation for TL80-85-90 one-side operated, TL80 two-side operated | PNC 913279 | |
| Stainless steel dividing panel, 800x800mm, (it should only be used between Electrolux Professional thermaline Modular 80 and thermaline C80) | PNC 913669 | |
| Electric mainswitch 25A 4mm2 NM for modular H800 electric units (factory fitted) | PNC 913676 | |
| • Stainless steel side panel, 800x800mm, flush-fitting (it should only be used against the wall, against a niche and in between Electrolux Professional thermaline and ProThermetic appliances and external appliances - provided that these have at least the same dimensions) | PNC 913685 | |

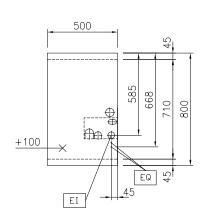








EI = Electrical inlet (power)



Key Information:

External dimensions, Width:

588313 (MA4GDAEOAO) 500 mm External dimensions, Depth: 800 mm External dimensions, Height: 550 mm

Cupboard Cavity Dimensions (width):

340 mm

Cupboard Cavity Dimensions

(height):

330 mm

Cupboard Cavity Dimensions (depth):

715 mm 30-110 °C

Cabinet temperature range: Net weight:

23 kg

Sustainability

Top

Current consumption: 2.5 Amps

